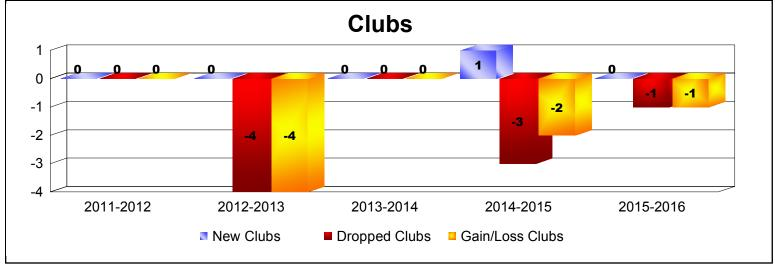
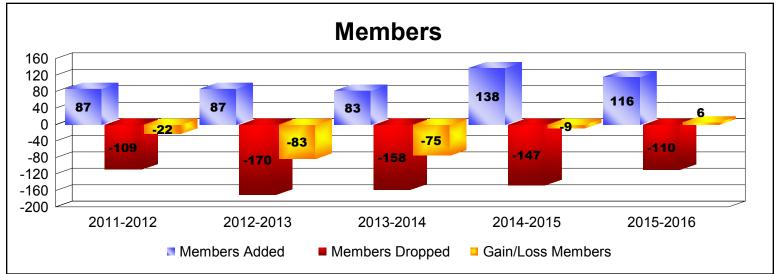
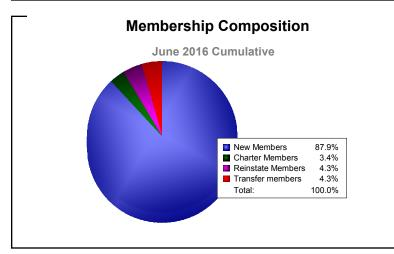
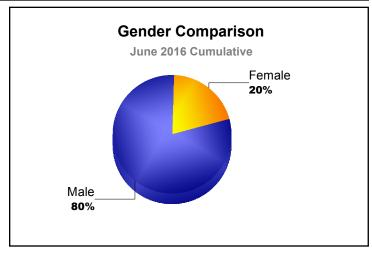
District 5M 3 As of June 2016 Cumulative

Year	New Clubs	Dropped Clubs	Gain/ Loss Clubs	New Members	Charter Members	Reinstate Members	Transfer Members	Total Member Added	Total Members Dropped	Gain/ Loss Members
2011-2012	0	0	0	83	0	4	0	87	-109	-22
2012-2013	0	-4	-4	82	0	2	3	87	-170	-83
2013-2014	0	0	0	80	0	2	1	83	-158	-75
2014-2015	1	-3	-2	110	20	2	6	138	-147	-9
2015-2016	0	-1	-1	102	4	5	5	116	-110	6
Average	0	-2	-1	91	5	3	3	102	-139	-37









MBR0065 Page 1 of 1 9/15/2016 10:41:05AM